



DISCLAIMER



The material in this presentation has been prepared by Lindian Resources Limited ("Company").

This presentation may not be reproduced, redistributed or passed on, directly or indirectly, to any other person, or published, in whole or in part, for any purpose without prior written approval of the Company. This presentation and the material contained in it is for information purposes only. This presentation is not an offer or invitation for subscription or purchase of, or a recommendation in relation to, securities in the Company and neither this presentation nor anything contained in it shall form the basis of any contract or commitment.

This presentation may not be distributed in any jurisdiction except in accordance with the legal requirements applicable in such jurisdiction. Recipients should inform themselves of the restrictions that apply in their jurisdiction. Failure to do so may result in a violation of rules in such a jurisdiction.

This presentation is not financial product or investment advice. It does not consider the investment objectives, financial situation and particular needs of any investor. Before making an investment in the Company, an investor or prospective investor should consider whether such an investment is appropriate to their particular investment needs, objectives and financial circumstances, seek legal and taxation advice as appropriate and consult a financial adviser if necessary.

This presentation may contain forward-looking statements. Forward-looking statements include those containing such words as "anticipate", "estimates", "forecasts", "should", "could", "may", "ideal", "intends", "will", "expects", "plans" or similar expressions. Such forward-looking statements are not guarantees of future performance and involve known and unknown risks, uncertainties, assumptions and other important factors, many of which are beyond the control of the Company, its directors and management that could cause the Company's actual results to differ materially from the results expressed or anticipated in these statements. The Company cannot and does not give any assurance that the results, performance or achievements expressed or implied by the forward-looking statements contained in this announcement will actually occur, and investors are cautioned not to place undue reliance on these forward-looking statements. The Company does not undertake to update or revise forward-looking statements or to publish prospective financial information in the future, regardless of whether new information, future events or any other factors affect the information contained in this presentation, except where required by applicable law or the ASX Listing Rules. It is believed that the expectations reflected in these statements are reasonable, but they may be affected by a range of variables and changes in underlying assumptions which could cause actual results or trends to differ materially. The Company does not make any representation or warranty as to the accuracy of such statements or assumptions.

This presentation has been prepared by the Company based on information currently available to it. No representation or warranty, express or implied, is made as to the fairness, accuracy, completeness or correctness of the information, opinions and conclusions contained in this presentation. To the maximum extent permitted by law, none of the Company or its subsidiaries or affiliates or the directors, employees, agents, representatives or advisers of any such party, nor any other person accepts any liability for any loss arising from the use of this presentation or its contents or otherwise arising in connection with it, including without limitation, any liability arising from fault or negligence on the part of the Company or its subsidiaries or affiliates or the directors, employees, agents, representatives or advisers of any such party.

Competent Persons **Statement**

The information in this presentation that relates to Exploration Results, Metallurgy Results, and Mineral Resources of the Kangankunde Rare Earths Project is extracted from reports released to the Australian Securities Exchange (ASX) as cross referenced and which are available to view at www.lindianresources.com.au and for which Competent Persons' consents were obtained. The Competent Persons' consents remain in place for subsequent releases by the Company of the same information in the same form and context, until the consent is withdrawn or replaced by a subsequent report and accompanying consent.

Unless otherwise stated, where reference is made to previous releases of Exploration Results, Metallurgy Results and Mineral Resources in this presentation, the Company confirms that it is not aware of any new information or data that materially affects the information included in those announcements and all material assumptions and technical parameters underpinning the Exploration Results, Metallurgy Results, and Mineral Resources included in those announcements continue to apply and have not materially changed.

The Competent Persons' consents for the Mineral Resource Estimate for Kangankunde¹ remain in place for subsequent releases by the Company of the same information in the same form and context as originally announced, until the consent is withdrawn or replaced by a subsequent report and accompanying consent.

The Company confirms that is not aware of any new information or data that materially affects the Mineral Resource Estimate of the Kangankunde Projects, and that all material assumptions and technical parameters underpinning the estimates continue to apply and have not materially changed.

1: refer ASX announcement dated 3 August 2023 "Lindian Reports Maiden Mineral Resource Estimate of 261 Million Tonnes at High Grade of 2.19% TREO"

CORPORATE OVERVIEW



Company ASX Code	LIN
Share Price	~A\$0.14
Ordinary Shares on Issue	1.152B
Performance Rights	28.8m
Options on Issue : Conversion value A\$20.6M	~84M
Market Capitalisation (undiluted) ¹	~A\$161M
Cash ²	~A\$20m
Gerald MOU Debt facility (in discussion) ³	US\$10M



Substantial Shareholders	:
Kabunga Holdings Pty Ltd	10.9%
Bonacare Pty Ltd / Topwei Pty Ltd / Wei & Zhang	9.9%
Ven Capital Pty Ltd	8.8%
Rohan Patnaik	6.7%
BNP Paribas Nominees Pty Ltd (various)	7.5%

Other Shareholding Information							
Number of Shareholders	2,393						
Top 20 Holders	66.8%						
Top 50 Holders	77.8%						

Based on share price at close of business at 11 March 2024;
 Cash at 31 December 2023 per quarterly cashflows report released to ASX on 31 January 2024
 Refer ASX announcement dated 26 September 2023

BOARD & MANAGEMENT





Asimwe KabungaExecutive Chairman

- Tanzanian born Australian entrepreneur
- The visionary behind the company's strategy
- Major shareholder
- Commercially astute and strategic investor



Trevor
Matthews
Executive Director

- 35-year resources industry nascent greenfield to mining production experience, graphite, minerals sands, iron ore
- Ex-Managing Director/CEO Volt Resources
- Chair ASX:VTM, NED ASX:RMI



Jack
(Giacomo)
Fazio
Non-Executive
Director

- Highly experienced project, construction & commercial management professional
- Successful project management and negotiations track record



Yves Occello Non-Executive Director

- 45-year veteran of the bauxite and alumina industry
- Previously Technical Director at Alcan & Rio Tinto Alcan
- Previous board member of "CBG" Guinea's largest bauxite producer



Alwyn Vorster Non-Executive Director

- 30-year experience from exploration, mine development and minerals marketing
- Ex-CEO of Hastings (rare earths), BCI (iron ore, salt), Iron Ore Holdings (iron ore)
- NED of ChemX (manganese) and Arrow Minerals (iron ore); Ex NED Volt Resources (graphite)



Park Wei Non-Executive Director

- Investment specialist in Mining, Property and Finance
- Chairman Pan Australia Management Pty Ltd
- Expert Strategist in China relationships



Michael Fry
Joint Company
Secretary

- 30 years' experience in the corporate finance
- Bachelor of Commerce
- Company Secretary for a number of ASX listed companies



Brett Tucker
Joint Company
Secretary

- Chartered Accountant
- Bachelor of Commerce from the University of Western Australia
- Over 10 years' experience in governance and equity capital markets



Alistair Stephens

CEO

- 36-year mining industry veteran, ~20 years in critical minerals
- Multi-skilled in geology, mining, project development, project engineering and operations, and project delivery, with hands on experience in Malawi and working with the local community
- 16 years' operations experienced; +20 years' experience as a CEO/MD

PROJECT DELIVERY TEAM

Jack FazioProject ExecutionRicco BritzProcess EngineeringTrevor HiwaCivil EngineeringGeoff ChapmanMining / Resource DevelopmentMarc SteffensMetallurgy

THE ASSET





The MOST Strategically Important REO Asset



PERMITTED



TECHNICALLY SIMPLE

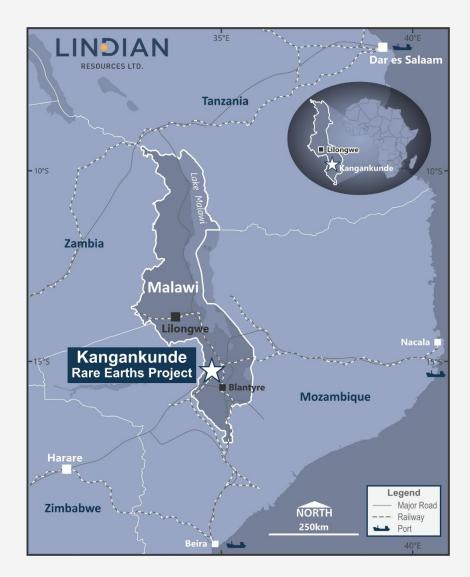


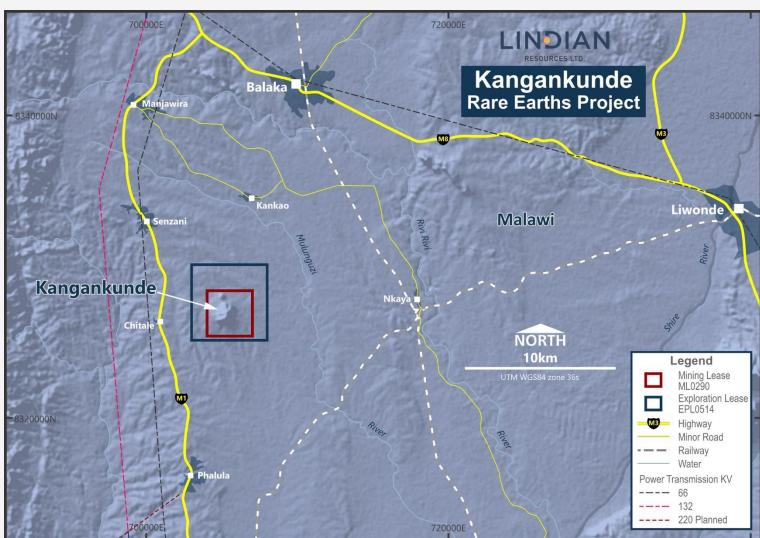
HIGHLY STRATEGIC



LOCATION







MINERAL RESOURCE STATEMENT



KANGANKUNDE - A GLOBAL LEADING RARE EARTHS PROJECT

Resource Classification			NdPr of TREO** (%)	Tonnes Contained NdPr* (millions)
Inferred Resource	261	2.19%	20.2%	1.2

Mineral Resource using a 0.5% TREO cut-off grade. Rounding has been applied to 1.0Mt for tonnes and 0.1% NdPr% of TREO which may influence total calculation.









^{*} NdPr = Nd2O3 + Pr6O11

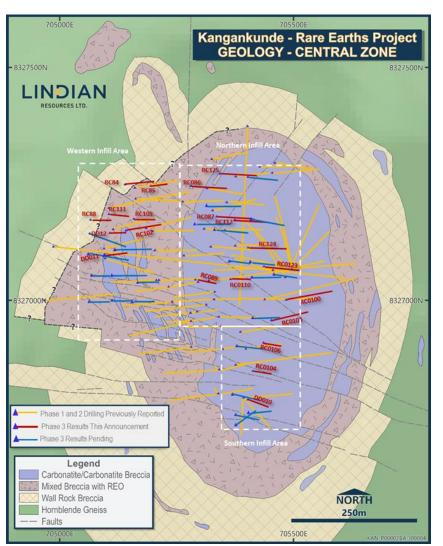
^{**} NdPrO% / TREO% x 100

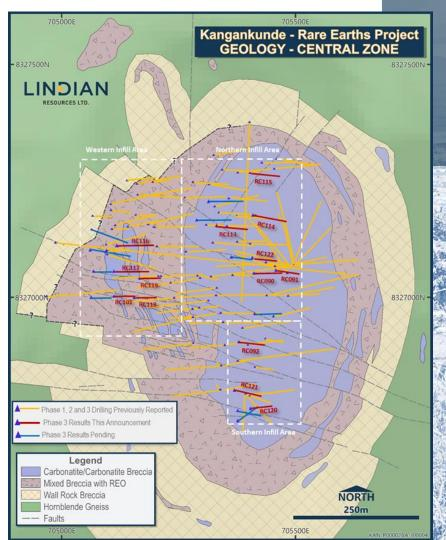
^{2.} Refer ASX release dated 11 April 2023 and 07 September 2023.

^{3.} Values may not add due to rounding

IN-FILL DRILLING PROVIDES CONFIDENCE







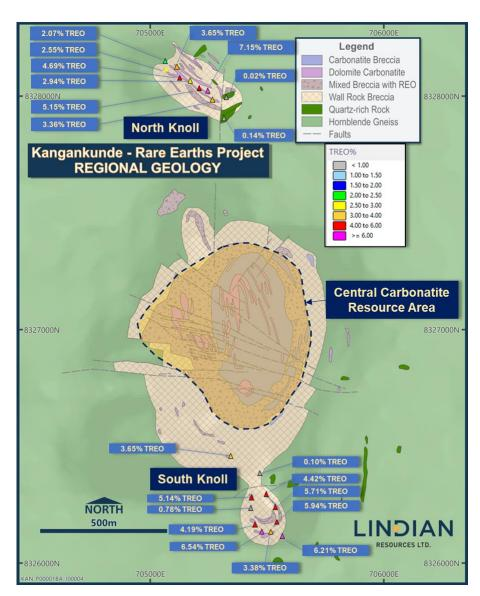
IN-FILL DRILLING
DEMONSTRATES STRONG
CONTINUITY OF HIGH GRADE
MINERALISATION FROM
SURFACE TO END OF HOLE IN
PHASE 1 DEVELOPMENT AREAS

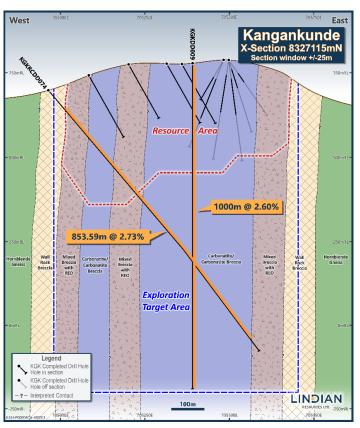


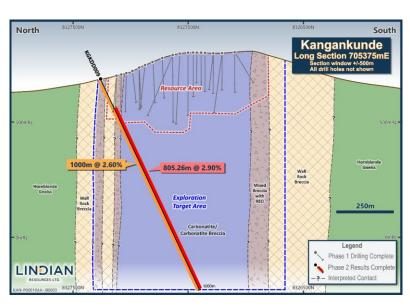
Provides high-level confidence that material will be consistently high-grade and homogeneous

RESOURCE: MASSIVE ADDITIONAL POTENTIAL









Massive potential to increase surface and depth footprint

MINING – STAGE 1 PRELIMINARY PIT BLOCKS





METALLURGY: PRODUCT QUALITY



Kangankunde	Recovery	Recovery Concentrate NdPr%		Radiation	Price \$US/Kg	
Metallurgy results ¹	~70%	~60%	~20%	No	To be negotiated	
Implications	Water only separation Low operating cost Low technical risk	Enhances downstream processing productivity	Adds significant value in the process chain	Significantly lowers environmental risk and transport costs	A premium product in grade and non-radioactivity	

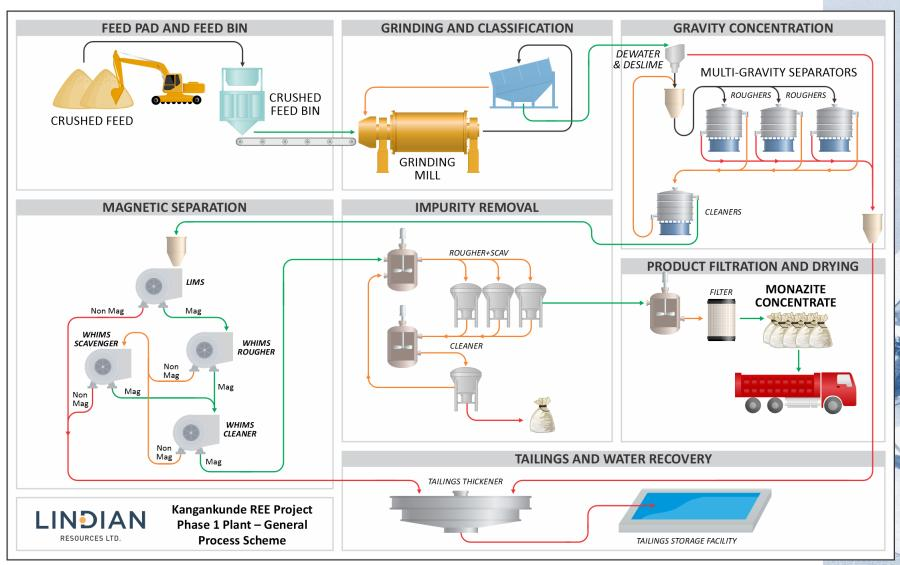
As Oxides ¹	La	Се	Pr	Nd	Sm	Eu	Gd	Tb	Dy	Other	Total
Ratio	27.0	50.8	5.0	15.2	1.1	0.2	0.3	0.02	0.08	0.3	100
Sum	77	7.8	20.2		1.6		0.1		0.3	100	

- Metallurgy undertaken on surface bulk and metallurgical drill holes for variability testwork
- ANSTO (Australian Nuclear Science Technology Organisation) has determined that the concentrate is **not radioactive** for the purposes of transport



MODERN LOW-TECH FLOWSHEET



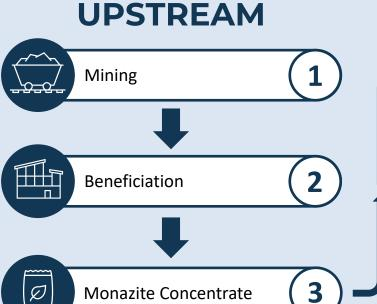




13

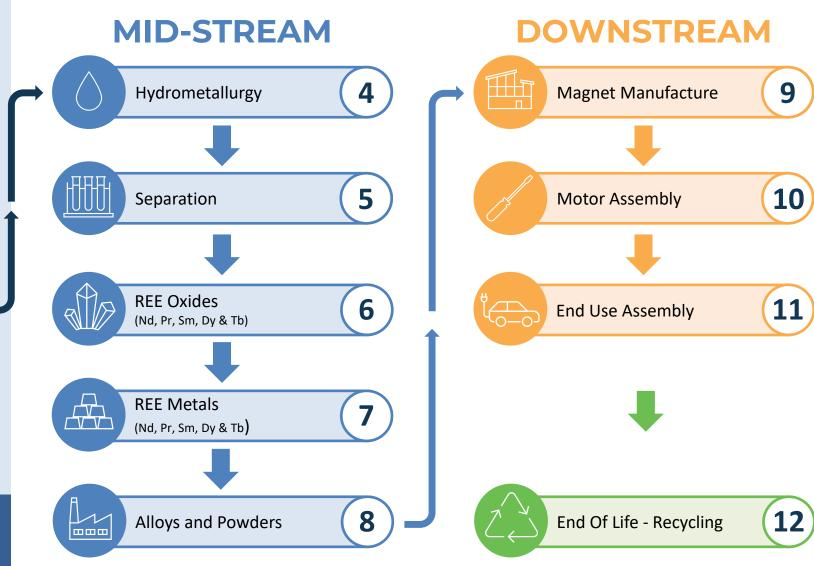
RARE EARTHS INDUSTRY PROCESS VALUE CHAIN







PUREST CONCENTRATE
SIMPLE PROCESS



THE MARKET



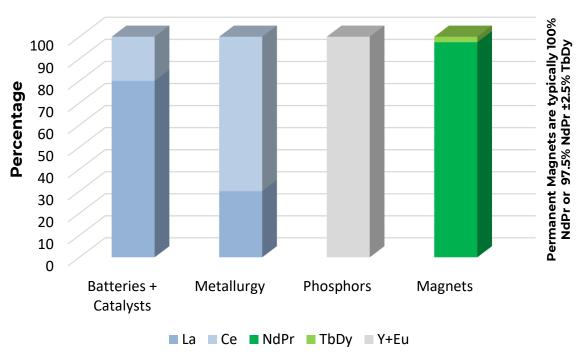


LINDIAN VALUE PROPOSITION NdPr



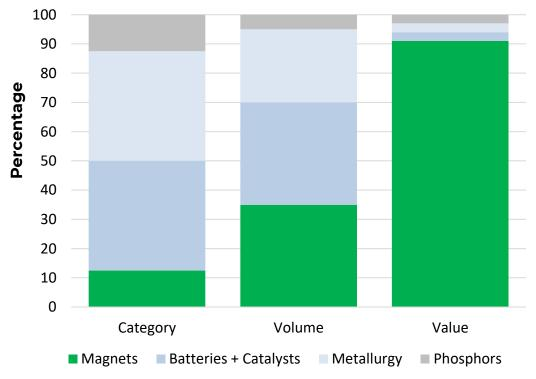
NdPr supply is essential to unlock the use of TbDy





NdPr is 90% of the **REO Market Value**



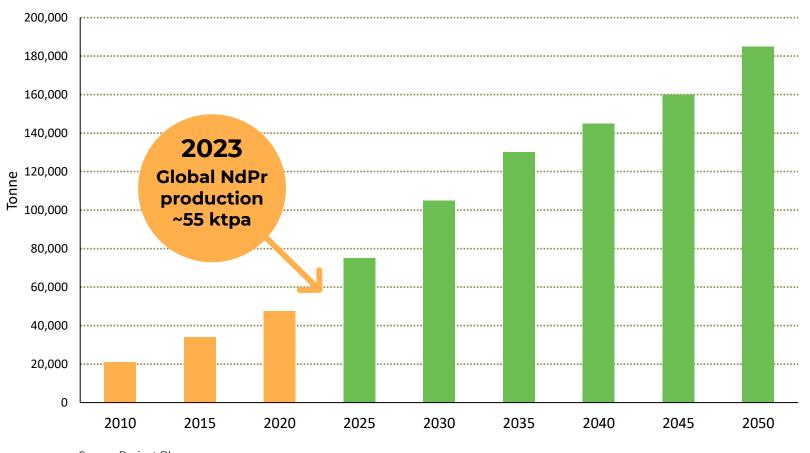


Permanent magnets represent 35% of REO volume but 91% of the value. NdPr represents 98% of the value in rare earths in magnets. Modified from Adamas Intelligence

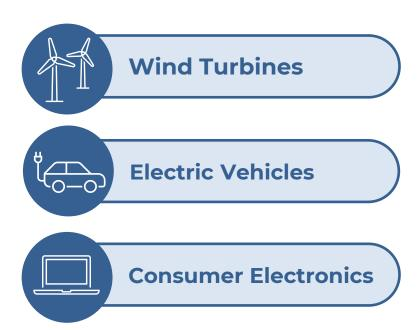
LINDIAN VALUE PROPOSITION NdPr



NdPr DEMAND FORECAST



Source Project Blue



LOOKING AHEAD





OUR NEAR-TERM MILESTONES



PERMITTED









NEAR COMPLETE



IN PROGRESS







LINDIAN VALUE - KANGANKUNDE





Aiming to be the next rare earths producer



Developing

Construction of Kangankunde



Operating

Near-term producer



Growth

Organic production growth



Quality

A Superior Project

CONTACT



www.lindianresources.com.au



+61 8 6557 8838



Level 24, 108 St Georges Terrace Perth WA 6000



Alistair Stephens (CEO)

ajs@lindianresources.com.au





REPUBLIC OF MALAWI



- Legal system is derived from English law
- English speaking
- Westminster System of Parliament
- Commonwealth member
- Taxation system is like Australia (30% Tax + 5% royalty)
- 75% Christian population
- 85% rural population
- Exports: No.1 = Belgium
- Imports: No.1 = South Africa
- Polite and peaceful people

